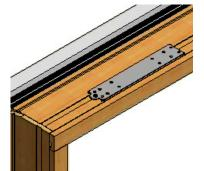


Supplemental Installation Instructions

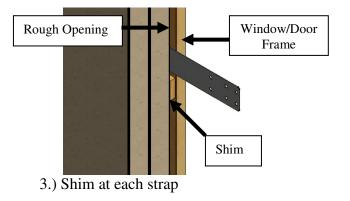
For use with the following options: Applied Installation Straps Slimline Exterior Casing Clad/Wood windows without nailfin

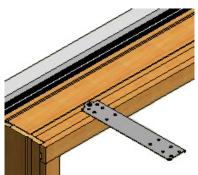
The following instructions have been developed to provide additional guidance for more specialized window installations. All instructions listed here should be referenced *in addition to* those that came attached to the window label.

Applied Installation Straps:



1.) Identify Factory Applied Straps



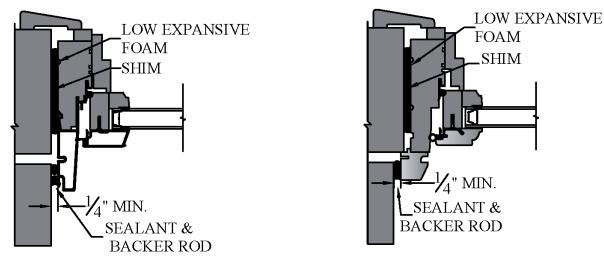


2.) Rotate straps 90° and install into opening



4.) Fasten with 2" galvanized nails (2 per strap)

Slimline Casing or Clad/Wood Windows without Nailfin:



Applied Installation Strap/Slimline/No Nailfin - Supplemental Instructions - PN 561518