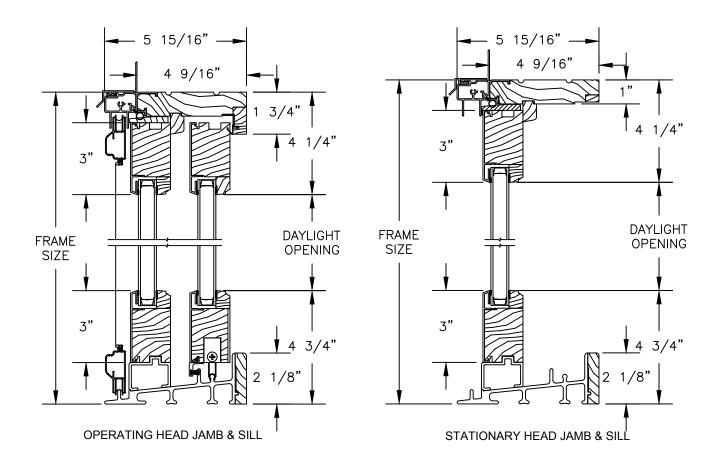
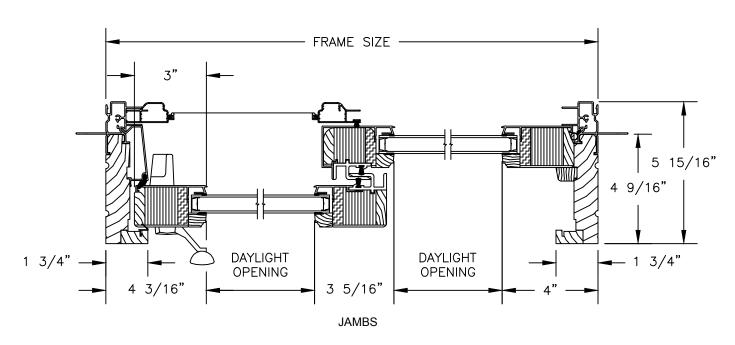
CLAD PATIO D<u>OOR - NARROW SLIDER</u>

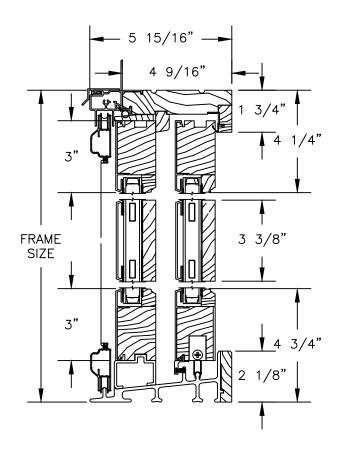
SECTION DETAILS SCALE: 3" = 1'-0"

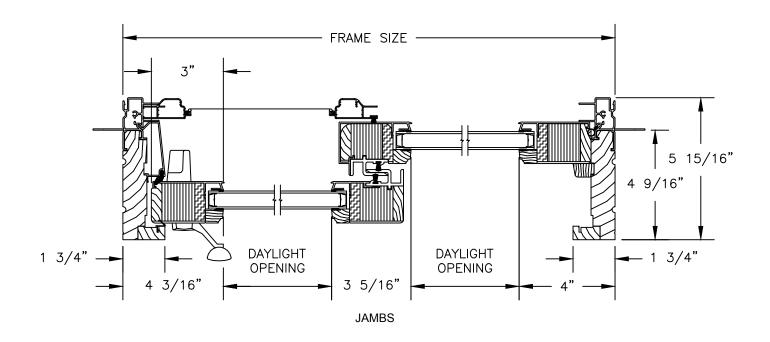




Pinnacle Series CLAD PATIO DOOR - NARROW SIMULATED MIDRAIL

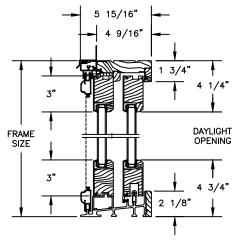
SECTION DETAILS SCALE: 3" = 1'-0"



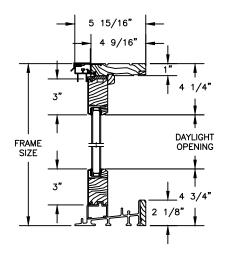


CLAD PATIO DOOR - NARROW SLIDER

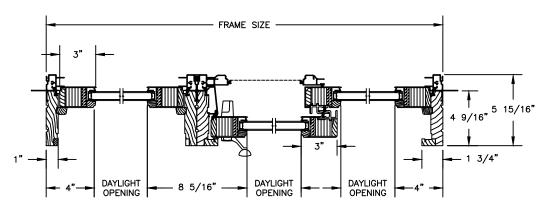
SECTION DETAILS SCALE: 1 1/2" = 1'-0"



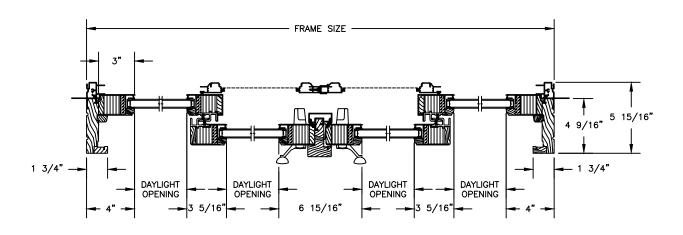
OPERATING HEAD JAMB & SILL



STATIONARY HEAD JAMB & SILL



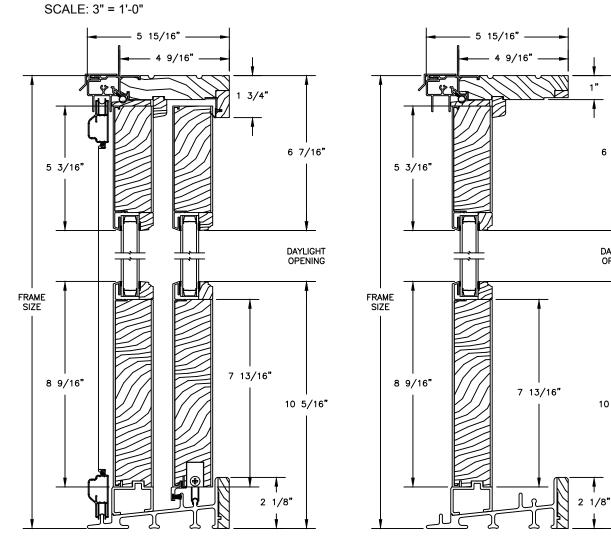
OPERATING UNIT WITH STATIONARY UNIT



QUAD UNIT

CLAD PATIO DOOR - FRENCH SLIDER

SECTION DETAILS



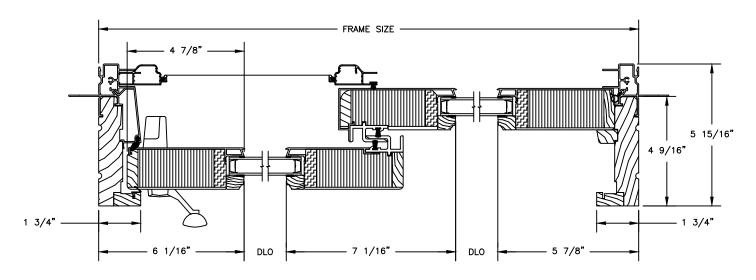
OPERATING HEAD JAMB & SILL

STATIONARY HEAD JAMB & SILL

6 7/16"

DAYLIGHT OPENING

10 5/16"

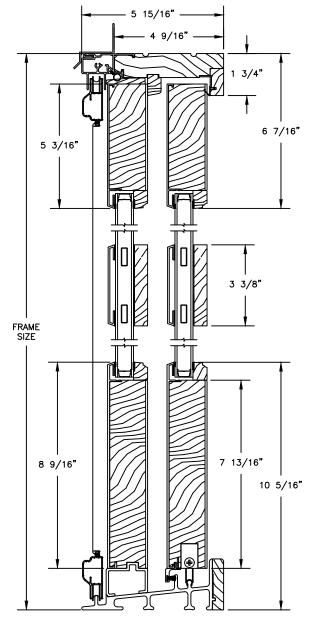


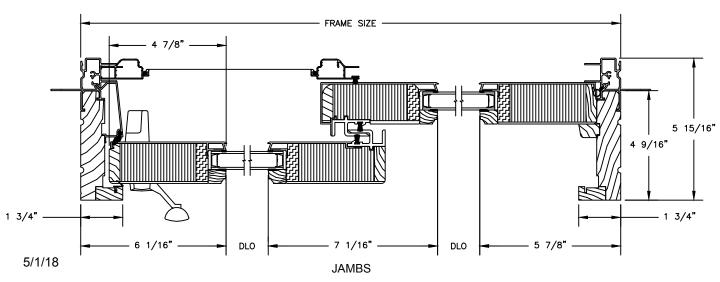
5/1/18

CLAD PATIO DOOR - FRENCH SIMULATED MIDRAIL

SECTION DETAILS

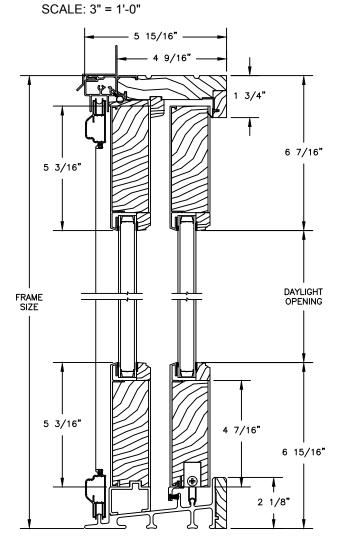
SCALE: 3" = 1'-0"

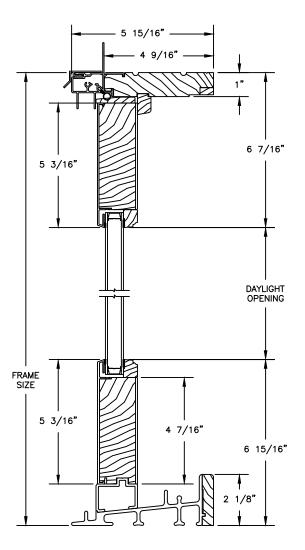




CLAD PATIO DOOR - FRENCH SLIDER

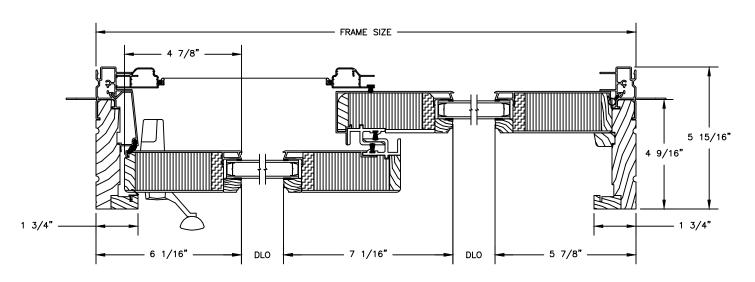
SECTION DETAILS WITH 5" BOTTOM RAIL





OPERATING HEAD JAMB & SILL

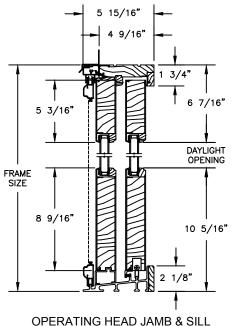
STATIONARY HEAD JAMB & SILL

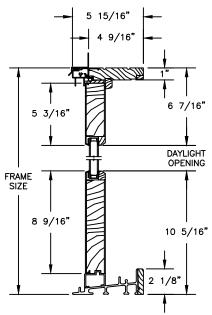


5/1/18

CLAD PATIO DOOR - FRENCH SLIDER

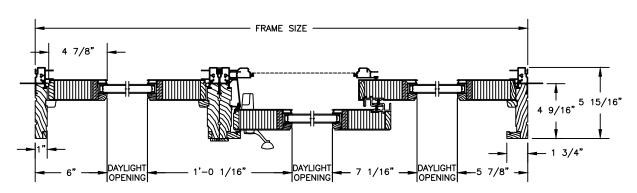
SECTION DETAILS SCALE: 1 1/2" = 1'-0"



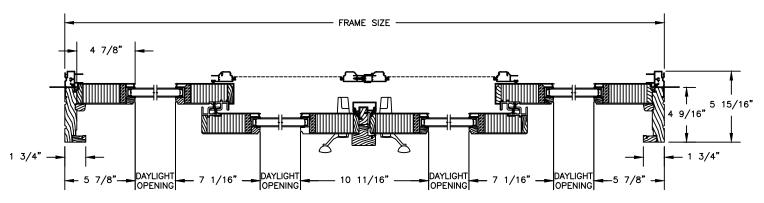


OPERATING HEAD JAMB & SILL

STATIONARY HEAD JAMB & SILL



OPERATING UNIT WITH STATIONARY UNIT

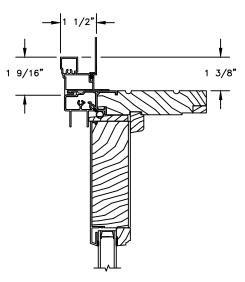


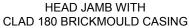
QUAD UNIT

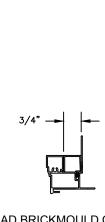
Pinnacle Series CLAD SLIDING PATIO DOOR

SECTION DETAILS : CASING OPTIONS

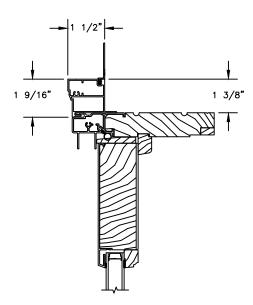
SCALE: 3" = 1'-0"



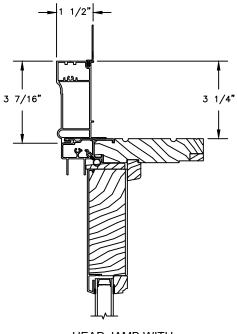


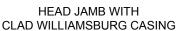


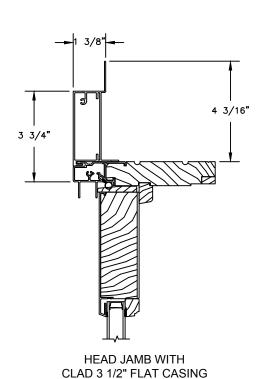
CLAD BRICKMOULD CASING WITH OPTIONAL J-CHANNEL COVER



HEAD JAMB WITH CLAD SQUARE BRICKMOULD CASING







5/1/18

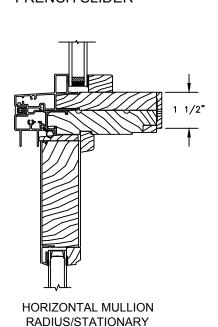
Pinnacle Series CLAD SLIDING PATIO DOOR

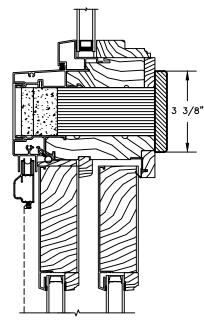
SECTION DETAILS : MULLIONS

SCALE: 3" = 1'-0"

HORIZONTAL MULLION DIRECT SET/OPERATOR

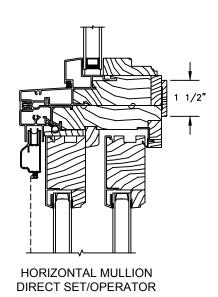
FRENCH SLIDER

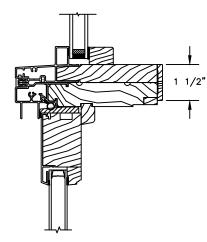




HORIZONTAL MULLION WITH 2" SPREAD MULL DIRECT SET/OPERATOR ADDITIONAL WIDTHS INCLUDE: 1", 2", 2 1/2", 3", & 4"

NARROW SLIDER





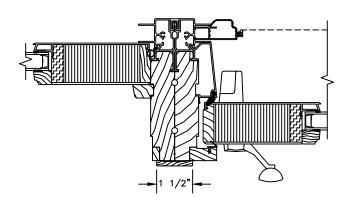
HORIZONTAL MULLION RADIUS/STATIONARY

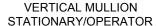
Pinnacle Series CLAD SLIDING PATIO DOOR

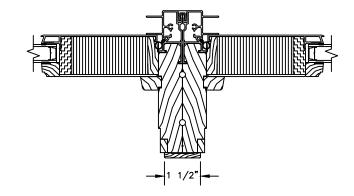
SECTION DETAILS : MULLIONS

SCALE: 3" = 1'-0"

FRENCH SLIDER

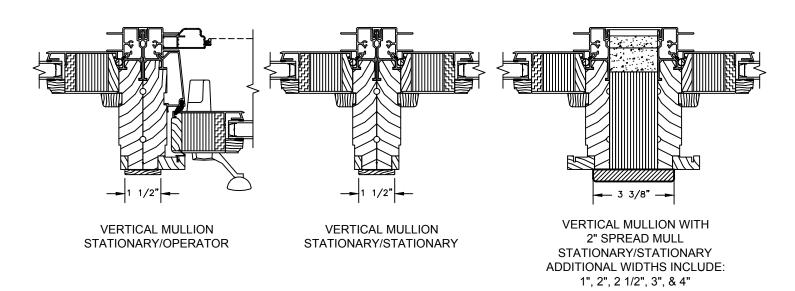






VERTICAL MULLION STATIONARY/STATIONARY

NARROW SLIDER

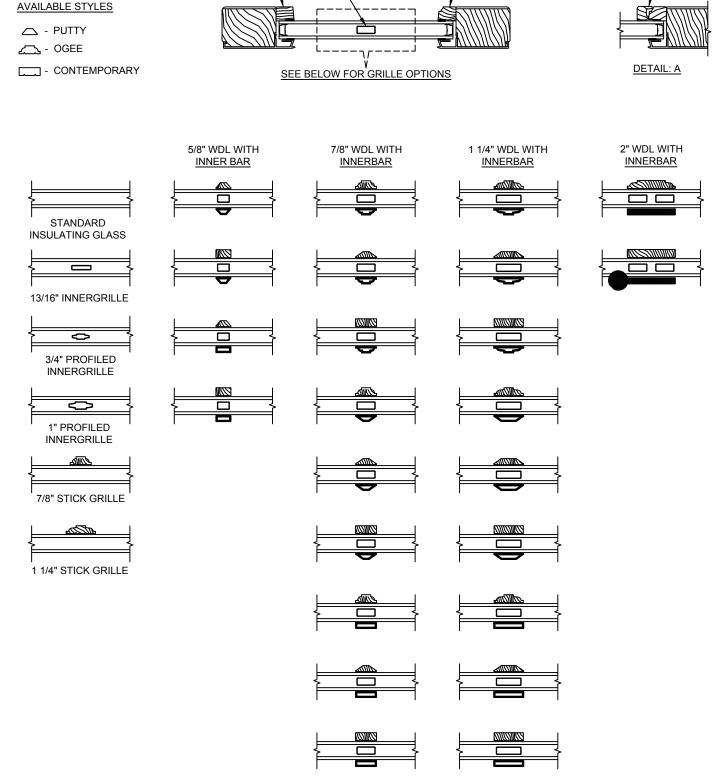


CLAD PATIO DOOR - FRENCH SLIDER

SECTION DETAILS : GLASS STOP & DIVIDED LITE OPTIONS SCALE: 3" = 1'-0"

CONTEMPORARY

GLASS STOP



TINNER BAR

OGEE

GLASS STOP

PERIMETER

GRILLE

NOTE:

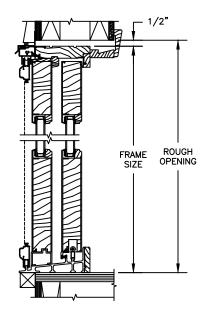
^{*} ALL WDL OPTIONS CAN BE ORDERED WITH OR WITHOUT INNER BAR

^{*} PERIMETER GRILLES ONLY AVAILABLE IN THE 7/8" AND 1 1/4" OGEE STYLE GLASS STOP (SEE DETAIL: A) 5/1/18

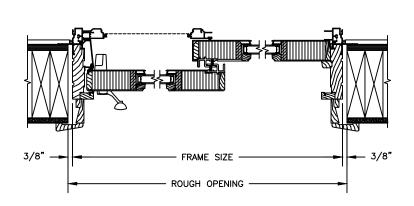
CLAD PATIO DOOR - FRENCH SLIDER

SECTION DETAILS: CONSTRUCTION

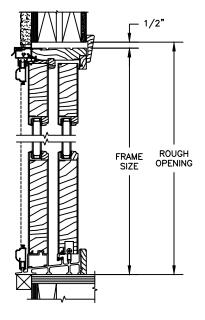
SCALE: 1 1/2" = 1'-0"



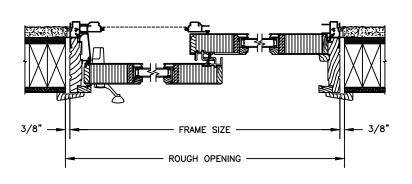
HEAD JAMB & SILL 2 X 6 FRAME WITH SIDING



JAMBS 2 X 6 FRAME WITH SIDING



HEAD JAMB & SILL 2 X 4 FRAME WITH STUCCO

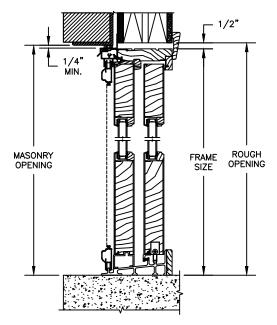


JAMBS 2 X 4 FRAME WITH STUCCO

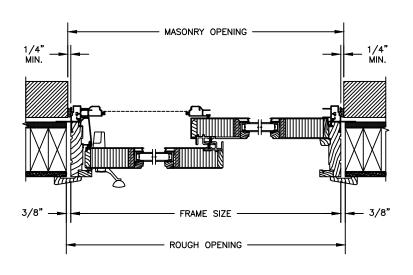
CLAD PATIO DOOR - FRENCH SLIDER

SECTION DETAILS: CONSTRUCTION

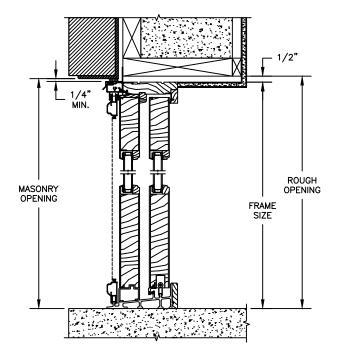
SCALE: 1 1/2" = 1'-0"



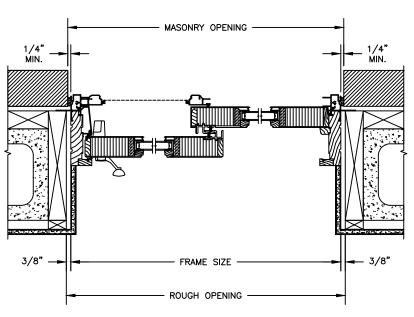
HEAD JAMB & SILL 2 X 6 FRAME WITH BRICK VENEER



JAMBS 2 X 6 FRAME WITH BRICK VENEER



HEAD JAMB & SILL 8" CONCRETE BLOCK WALL WITH BRICK VENEER



JAMBS 8" CONCRETE BLOCK WALL WITH BRICK VENEER