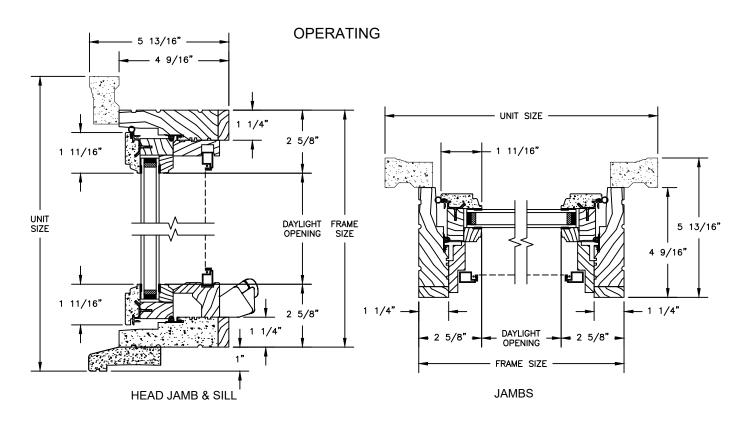
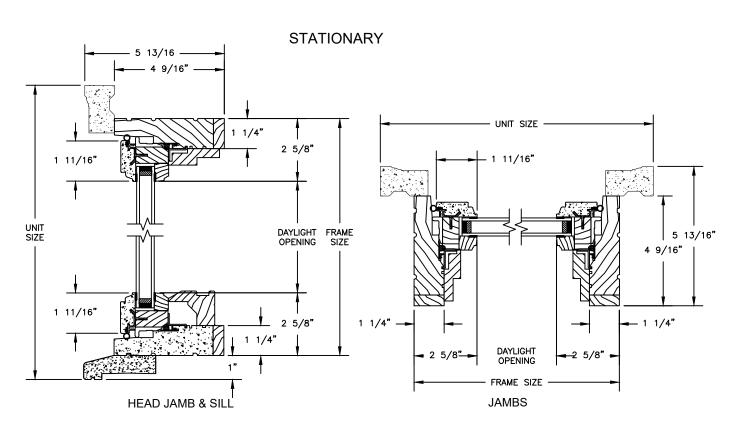
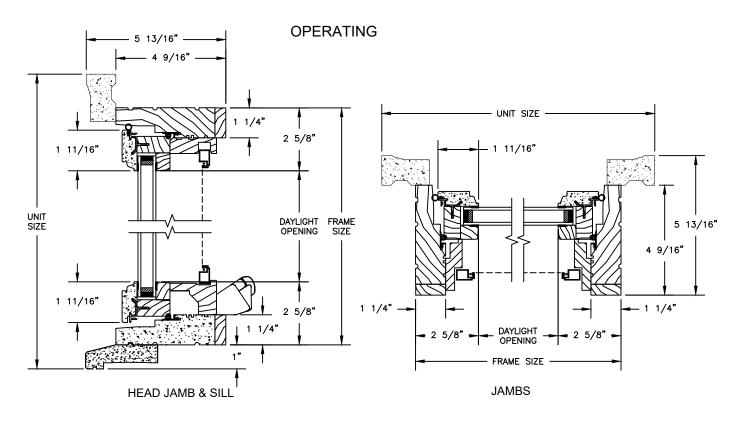
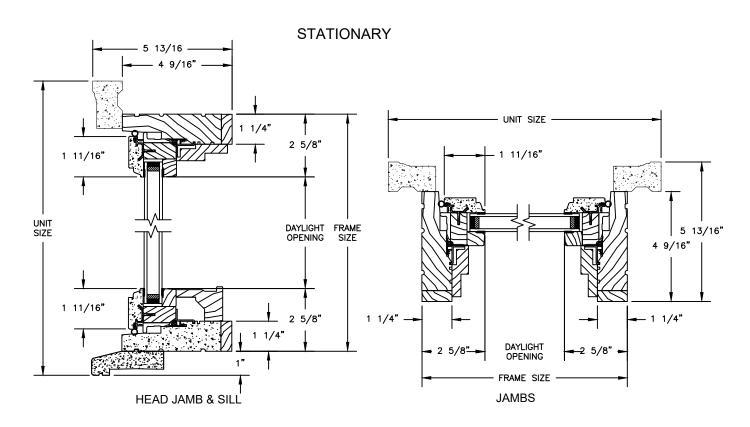
SECTION DETAILS : OPERATING / STATIONARY SCALE: 3" = 1'-0"



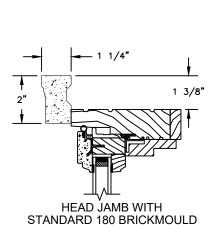


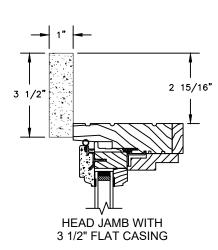
SECTION DETAILS : OPERATING / STATIONARY WITH CONTEMPORARY STOPS SCALE: 3" = 1'-0"

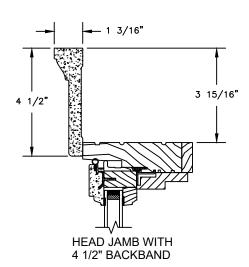


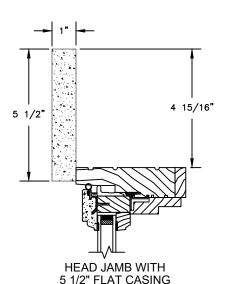


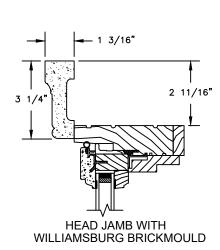
SECTION DETAILS : CASING OPTIONS SCALE: 3" = 1'-0"

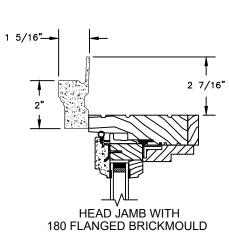


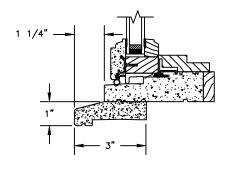


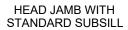


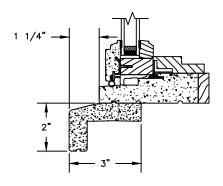








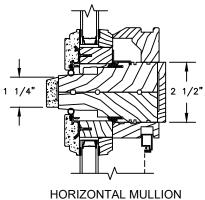




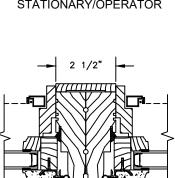
SILL WITH 2" SUBSILL

**SECTION DETAILS: MULLIONS** 

SCALE: 3" = 1'-0"

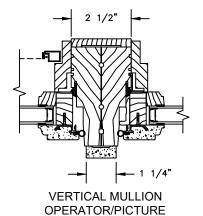


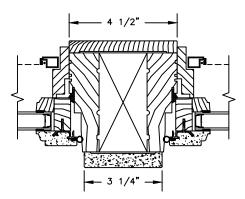
HORIZONTAL MULLION STATIONARY/OPERATOR



VERTICAL MULLION OPERATOR/OPERATOR

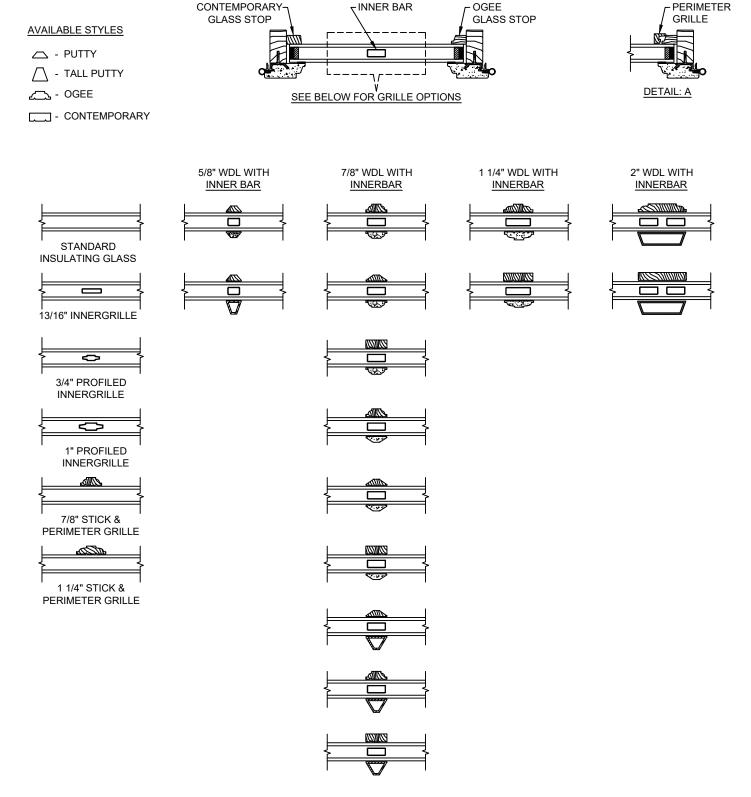
\_ 1 1/4**"** 





VERTICAL MULLION WITH 2" SPREAD MULL ADDITIONAL WIDTHS INCLUDE: 1" - 5"

SECTION DETAILS : GLASS STOP & DIVIDED LITE OPTIONS SCALE: 3" = 1'-0"



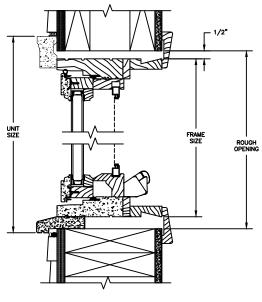
### NOTE

<sup>\*</sup> ALL WDL OPTIONS CAN BE ORDERED WITH OR WITHOUT INNER BAR

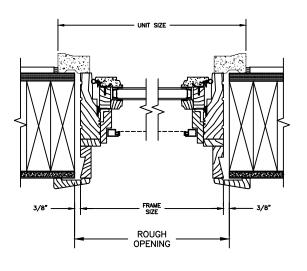
<sup>\*</sup> PERIMETER GRILLES ONLY AVAILABLE IN THE 7/8" AND 1 1/4" OGEE STYLE GLASS STOP (SEE DETAIL: A) 7/20/22

SECTION DETAILS : CONSTRUCTION

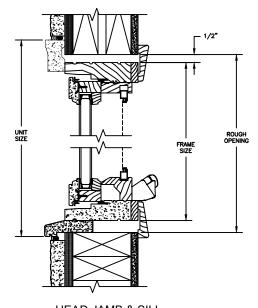
SCALE: 2" = 1'-0"



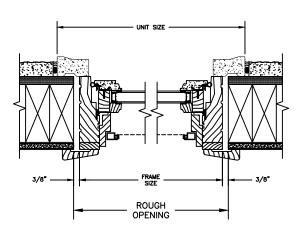
**HEAD JAMB & SILL** 2 X 6 FRAME WITH SIDING



**JAMBS** 2 X 6 FRAME WITH SIDING



**HEAD JAMB & SILL** 2 X 4 FRAME WITH STUCCO

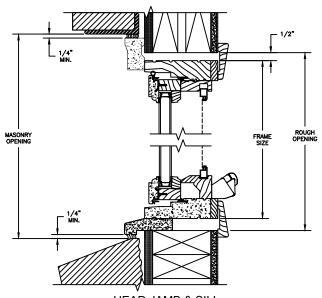


**JAMBS** 2 X 4 FRAME WITH STUCCO

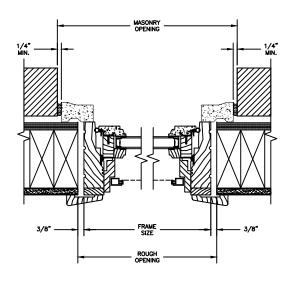
NOTE:
THE ABOVE WALL SECTIONS REPRESENT TYPICAL WALL CONDITIONS, THESE DETAILS ARE
NOT INTENDED AS INSTALLATIONS INSTRUCTIONS. PLEASE REFER TO THE INSTALLATION
WATER LOCAL PROPERTY THE DEPOLUCE OF THE INSTALLATION INSTRUCTIONS PROVIDED WITH THE PURCHASED UNITS.

SECTION DETAILS: CONSTRUCTION

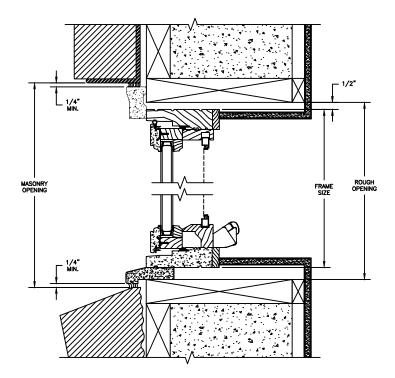
SCALE: 2" = 1'-0"



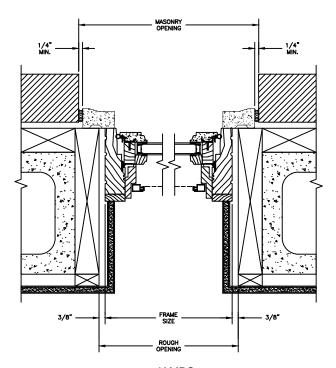
HEAD JAMB & SILL 2 X 4 FRAME WITH BRICK VENEER



JAMBS
2 X 4 FRAME WITH BRICK VENEER



HEAD JAMB & SILL 8" CONCRETE BLOCK WALL WITH BRICK VENEER



JAMBS 8" CONCRETE BLOCK WALL WITH BRICK VENEER

### NOTE

THE ABOVE WALL SECTIONS REPRESENT TYPICAL WALL CONDITIONS, THESE DETAILS ARE NOT INTENDED AS INSTALLATIONS INSTRUCTIONS. PLEASE REFER TO THE INSTALLATION INSTRUCTIONS PROVIDED WITH THE PURCHASED UNITS.