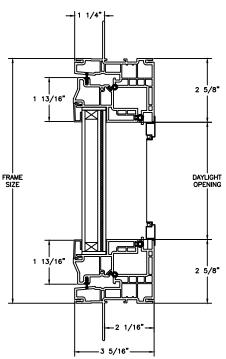
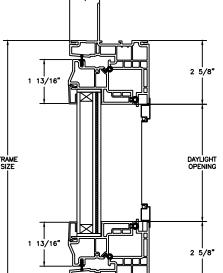
### **Next Dimension Series**

#### **IMPACT CASEMENT**

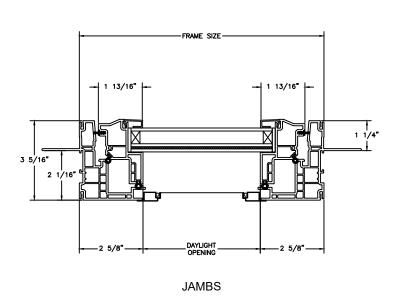
SECTION DETAILS: OPERATING / PICTURE SCALE: 3" = 1'-0"

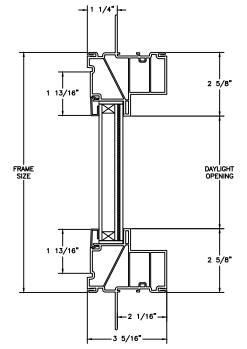


**HEAD JAMB & SILL** 



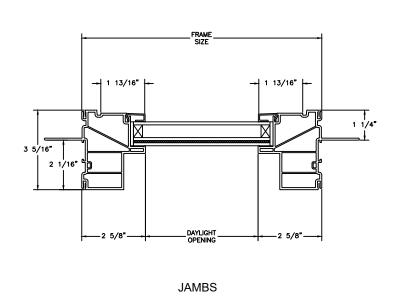
**OPERATING** 





**HEAD JAMB & SILL** 

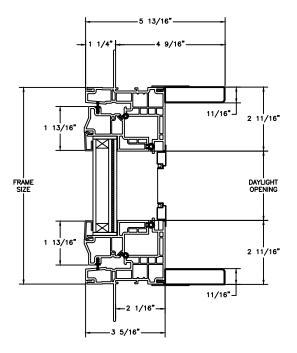
#### **PICTURE**



SECTION DETAILS: OPERATING / PICTURE (4 9/16" JAMB)

SCALE: 3" = 1'-0"

#### **OPERATING**



FRAME SIZE

1 13/16"

1 13/16"

1 1/4"

2 1/16"

1 1/16"

1 1/16"

2 11/16"

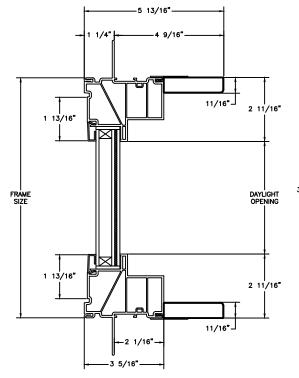
2 11/16"

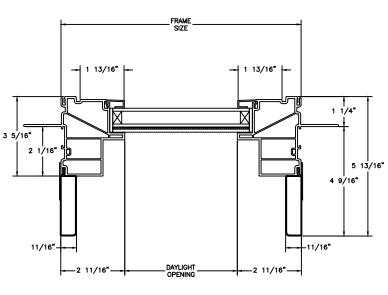
2 11/16"

**HEAD JAMB & SILL** 

JAMBS

### PICTURE



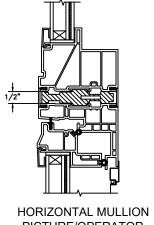


**HEAD JAMB & SILL** 

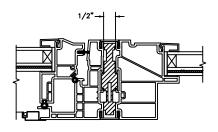
**JAMBS** 

SECTION DETAILS: MULLIONS

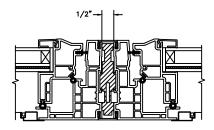
SCALE: 3" = 1'-0"



PICTURE/OPERATOR



**VERTICAL MULLION** OPERATOR/PICTURE

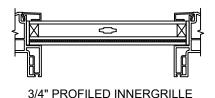


VERTICAL MULLION OPERATOR/OPERATOR

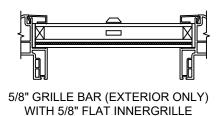
SECTION DETAILS: DIVIDED LITE OPTIONS

SCALE: 3" = 1'-0"

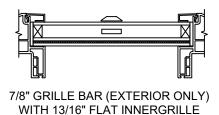






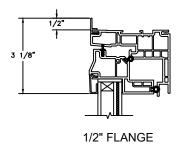


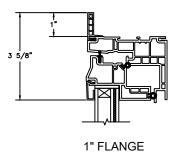


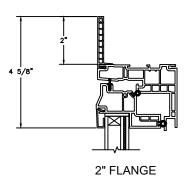


SECTION DETAILS: FLUSH FIN OPTIONS

SCALE: 3" = 1'-0"

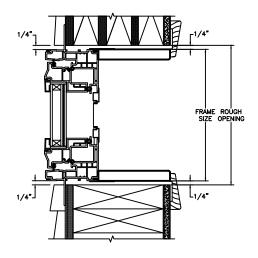




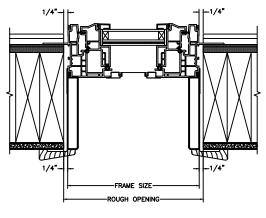


SECTION DETAILS : CONSTRUCTION

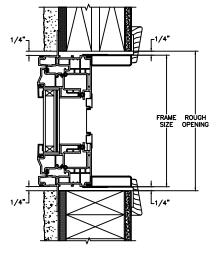
SCALE: 2" = 1'-0"



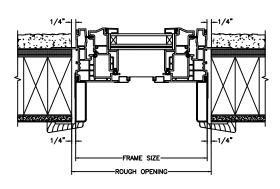
HEAD JAMB & SILL 2 X 6 FRAME WITH SIDING



JAMBS 2 X 6 FRAME WITH SIDING



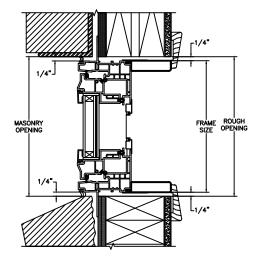
HEAD JAMB & SILL 2 X 4 FRAME WITH STUCCO



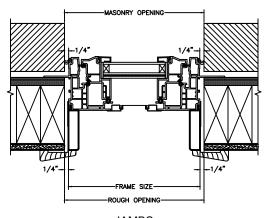
JAMBS 2 X 4 FRAME WITH STUCCO

SECTION DETAILS : CONSTRUCTION

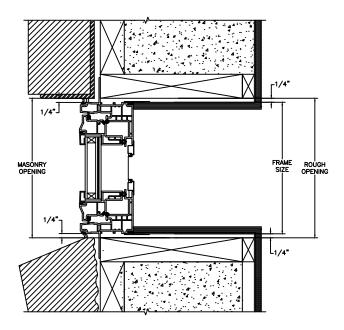
SCALE: 2" = 1'-0"



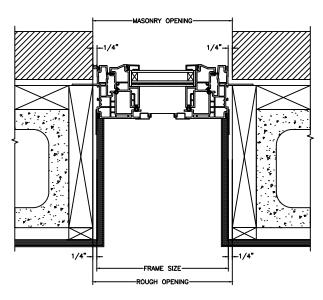
HEAD JAMB & SILL 2 X 4 FRAME WITH BRICK VENEER



JAMBS 2 X 4 FRAME WITH BRICK VENEER



HEAD JAMB & SILL 8" CONCRETE BLOCK WALL WITH BRICK VENEER



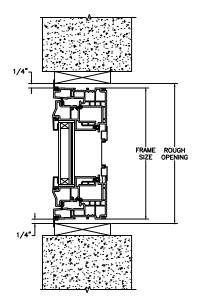
JAMBS 8" CONCRETE BLOCK WALL WITH BRICK VENEER

NOTE:

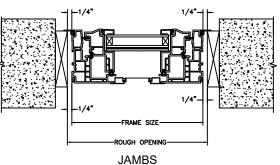
THE ABOVE WALL SECTIONS REPRESENT TYPICAL WALL CONDITIONS, THESE DETAILS ARE NOT INTENDED AS INSTALLATIONS INSTRUCTIONS. PLEASE REFER TO THE INSTALLATION INSTRUCTIONS PROVIDED WITH THE PURCHASED UNITS.

SECTION DETAILS : CONSTRUCTION (FLANGE OPTION)

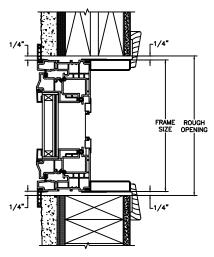
SCALE: 2" = 1'-0"



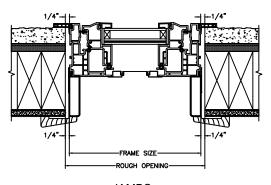
HEAD JAMB & SILL BLOCK WALL WITH 1 X 4 1/2" FLANGE OPTION



JAMBS
BLOCK WALL WITH 1 X 4
1/2" FLANGE OPTION



HEAD JAMB & SILL 2 X 4 FRAME WITH STUCCO 1" OR 2" FLANGE OPTION



JAMBS 2 X 4 FRAME WITH STUCCO 1" OR 2" FLANGE OPTION